Supporting Health through Affordable, Safe, and Accessible Housing

2024 National Healthy Aging Symposium: Innovation Across the Age-Friendly Ecosystem



Office of Disease Prevention and Health Promotion





#HealthyAging2024

Today's Speakers



Moderated by: Karon Phillips Trust for America's Health



Juliana Bilowich LeadingAge



Todd Stubbendieck AARP Nebraska



Office of Disease Prevention and Health Promotion





Jennifer Goldberg Justice in Aging


National Healthy Aging Symposium: Innovation Across the Age-Friendly Eco-System

AARP NETWORK OF AGE-FRIENDLY STATES AND COMMUNITIES

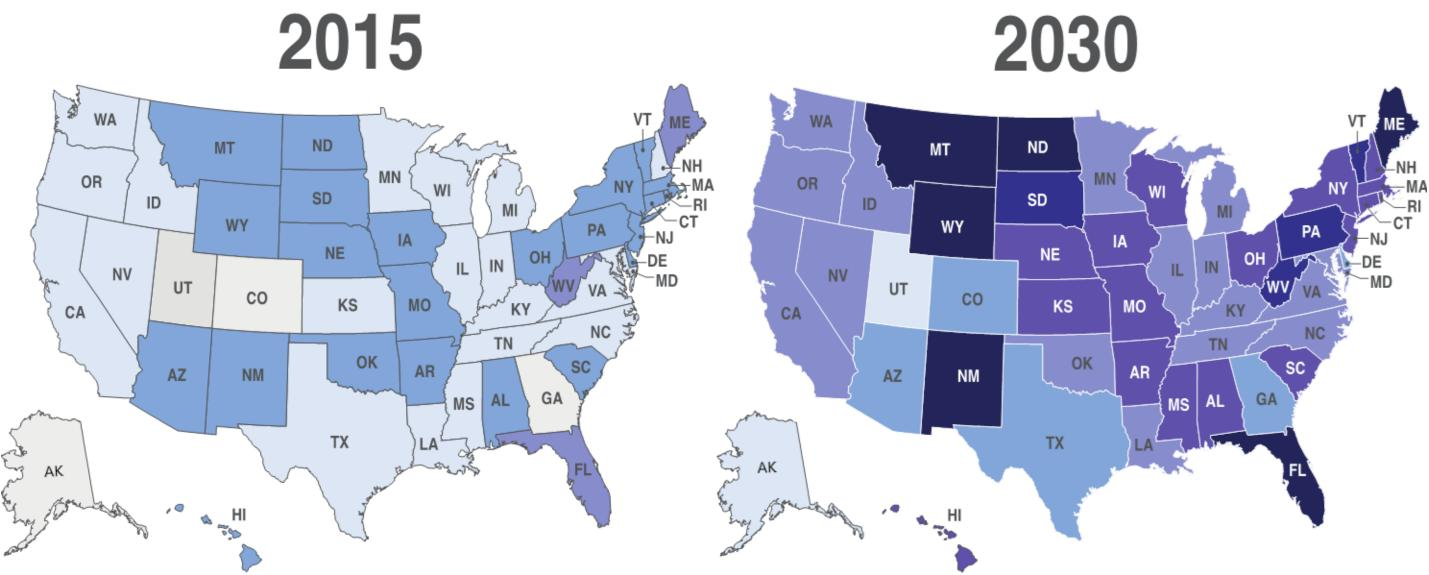
??

More than three-quarters of adults ages 50 and older want to stay in their homes (77%) and communities (79%) as they age. We spend more time in our homes than anywhere else, so housing costs, choices, and accessibility are critical. Great communities provide housing opportunities for people of all ages, incomes, and abilities.

Resources: Making Room for 'Making Room' The ABCs of ADUs AARP HomeFit Guide



AMERICA IS AGING



PERCENT OF POPULATION AGE 65+

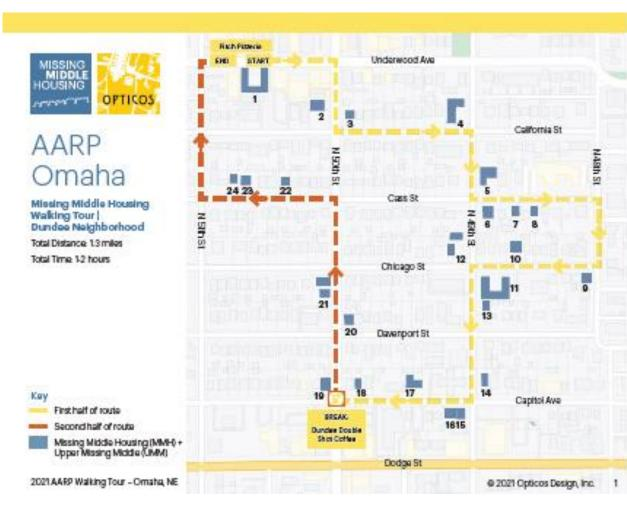
0-10	10-12.5	12.5-15	15-17.5	17.5-20	20-22.5
------	---------	---------	---------	---------	---------

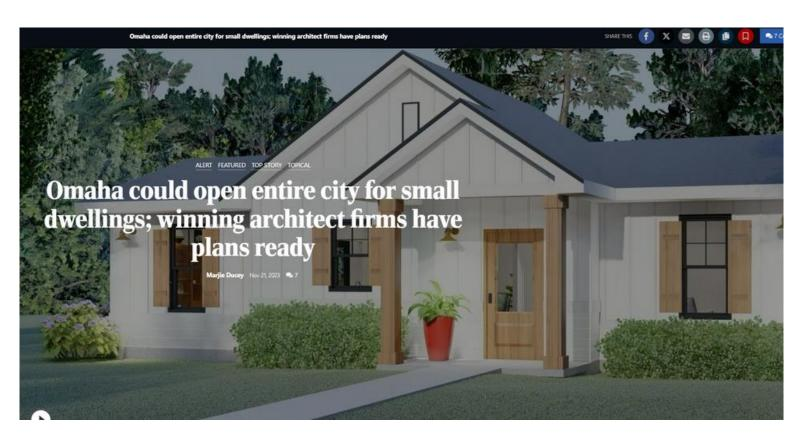


22.5-25 25-27

Source: US Census

LIVABLE **COMMUNITIES PROGRAMS**







Missing Middle Housing on the Tour

These highlighted examples show massings, building forms, parking locations, and site designs that are consistent with best-practics for Missing Middle Housing (MMH) types. There are many more examples of MMH along the route. Exec an eye out for others that you think are good examples.



1. Courtyard Building INTER Development And



5. Courtyard Building STA Case 54.



STREM SOLD IS

3. Duplex Side-by-Side 6550 California S

4. Courtyard Buildin

ADATO CLARKER TO



B. Duplox Stacked





6. Multiplax

ARES CHER

10. Fourplex 4016 Chicago S



7. Fourplax

12. Courtward Building 406 N 458h St.

Note: All photos are from Google Maps

2021 AARP Walking Tour - Omaha, NE

@ 2027 Opticies Design, Inc. 2

2023 An ADU for U Winning Designs

First Place - Alley Poyner Macchietto Architecture in partnership with <u>Assistology, LLC</u>



STATE AND LOCAL ADVOCACY



2020

Nebraska Legislature passes Municipal Density and Missing Middle Housing Act.

2022

Omaha City Council approves the Omaha Housing Affordability Action Plan (HAAP)

2024

Omaha City Council approves ADU zoning code reforms





Older Adults & Federal Rental Assistance

Juliana Bilowich, Director of Housing Operations and Policy, LeadingAge



About LeadingAge

LeadingAge represents services providers

Members include affordable housing, skilled nursing, assisted living, memory care, retirement communities, adult day programs, community-based services, hospice, and home-based care

We work with 36 Leadir states

We focus on advocacy, education, policy, governance, and operational assistance

LeadingAge represents more than 5,400 nonprofit aging

We work with 36 LeadingAge state/regional partners in 41

Older Adults: Snapshot



For the first time in history, more people are over 65 than under 18



Households aged 65 and over are increasing faster than any other age group, both in number and as a share of all households



Adults aged 55 and over contributed about two-thirds of rental housing growth from 2004-2019



55+ now constitutes 30 percent of all renter households, and over 13.2 million households

Affordable Housing

1.33M

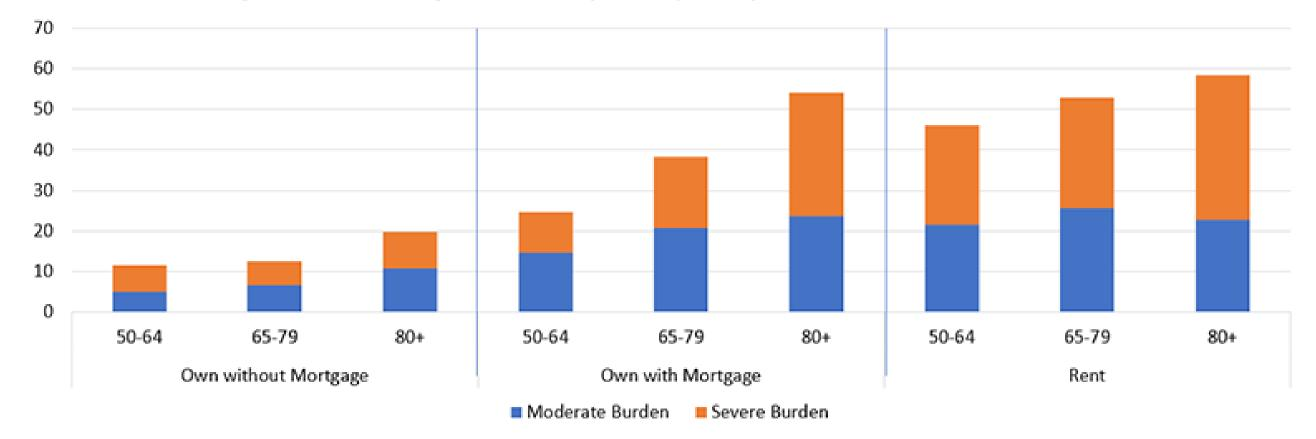
2.35M

2009 older adult households with worst case housing needs

2021 older adult households with worst case housing needs

Older Adults: Snapshot

FIGURE 1: THE OLDEST HOUSEHOLDS, AS WELL AS RENTERS AND OWNERS WITH MORTGAGES, ARE MOST LIKELY TO FACE COST BURDENS



Share of Households Age 65 and Over Facing Cost Burdens by Tenure (Percent)

Older Adults: Snapshot

- 1 in 6 live in poverty
- 96% live independently
- 20% don't drive
- 1 in 9 live with dementia
- 20% need help with ADL
- 40% have ambulatory limitations



Accessibility

- HUD research indicates less than 5% of US housing stock is "accessible" (vs. 26% of population with a disability)
- Features needed to accommodate a person with moderate mobility difficulties
- Less than 1% accessible to wheelchair users

Resident Health Needs

+

0

• Approx. two-thirds of **HUD-assisted residents** are dually eligible for **Medicare and Medicaid** (Financial- and agebased eligibility)

• Higher rates of chronic health conditions

Types of federal rental assistance for older adults

HUD Rental Assistance Programs

- Project-based assistance
- Public Housing
- Vouchers

USDA Rural Development

Rental Assistance

Treasury Department (tax code)

• Low Income Housing Tax Credit



Affordability: How do we house older adults with low incomes?

- Housing that is affordable vs.
- Housing that has flexible, stable affordability



Accessibility: How do we house older adults with accessibility needs?

- Affordable Housing (sometimes accessible)
- VS.
- Housing that accommodates (anticipates?) resident accessibility needs



Health Needs and Services:

How do we house older adults with low incomes?

Affordable housing (sometimes service-enhanced)

VS.

 Housing that centers resident health needs



Section 202 Affordability + Health + Accessibility

- Only federal housing program specifically for older adults
- Eligibility based on age and income
- Rents are deeply affordable
- Rents adjust based on both income and medical expenses
- Can't be too poor to live there
- Only 1 in 3 eligible older adults receive federal rental assistance



APPROPRIATIONS FOR NEW SECTION 202 HOMES (IN MILLIONS)

——Fiscal Year

Creating New Section 202 Homes

Looking Beyond Tomorrow

- What's Next-Next?
 - Demographic changes
 - Income disparities, services needs
 - Climate resilience



Digital Connectivity

- Most senior housing communities lack wall-to-wall internet
- Equity issues for housing residents: healthcare access, social & civil engagement, workforce access
- Housing operations: need for digital workorders, electronic records, risk mitigation strategies



Digital Connectivity

Solutions:

- Affordable Connectivity Program (ACP) has sunsetted
- BEAD and DEA funding for infrastructure is on its way
- State broadband office initiatives
- How do we get affordable housing to the table?



Climate Resilience and Energy Efficiency

- Impact on affordable housing portfolio
- Data points
- Preservation needs
- Property insurance
- Disaster response

Climate Resilience and Energy Efficiency

- Green and Resilient Retrofit Program
 - HUD grants and loans (program end in 2024)
- HUD energy benchmarking program
 - Free! For four years
- Other federal investments (tax credits, rebates)





Addressing Older Adult Homelessness and Supporting Older Adults in Housing

Jennifer Goldberg, Deputy Director Presentation for National Healthy Aging Symposium September 26, 2024



Justice in Aging is a national organization that uses the power of law to fight senior poverty by securing access to affordable health care, housing, economic security, and the courts for older adults with limited resources.


Since 1972 we've focused our efforts primarily on fighting for people who have been marginalized and excluded from justice, such as women, people of color, LGBTQ+ individuals, and people with limited English proficiency.

Older Adult Homelessness



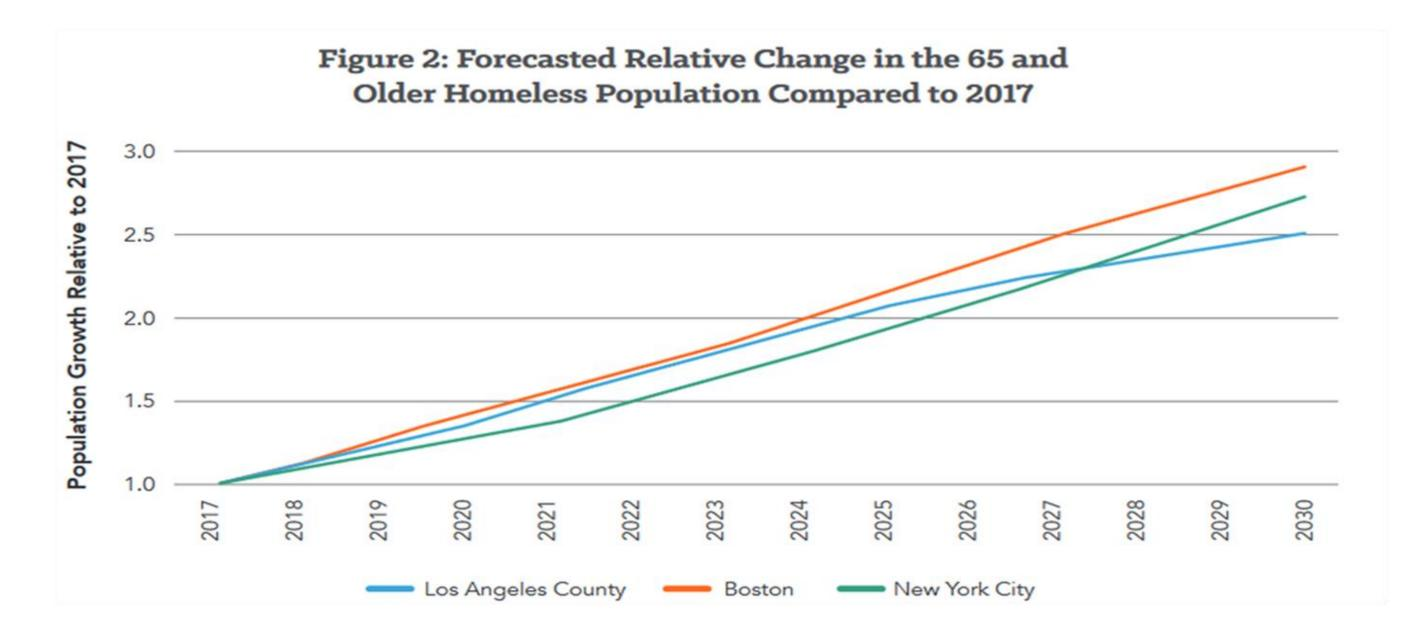
Surge in Older Adult Homelessness • 50% of homeless are age 50+, with half of those having

- first homeless incident after age 50
- Unhoused older adults often experience accelerated aging and have health conditions usually found in people 20 years older





The Surge Will Continue





Culhane, Treglia, Byrne, Metraux, Kuhn, Doran, Johns, & Schretzman. 2019. "The Emerging Crisis of Aged Homelessness: Could Housing Solutions Be Funded by Avoidance of Excess Shelter, Hospital, and Nursing Home Costs?". https://www.aisp.upenn.edu/wp-content/uploads/2019/01/Emerging-Crisis-of-Aged-Homelessness.pdf

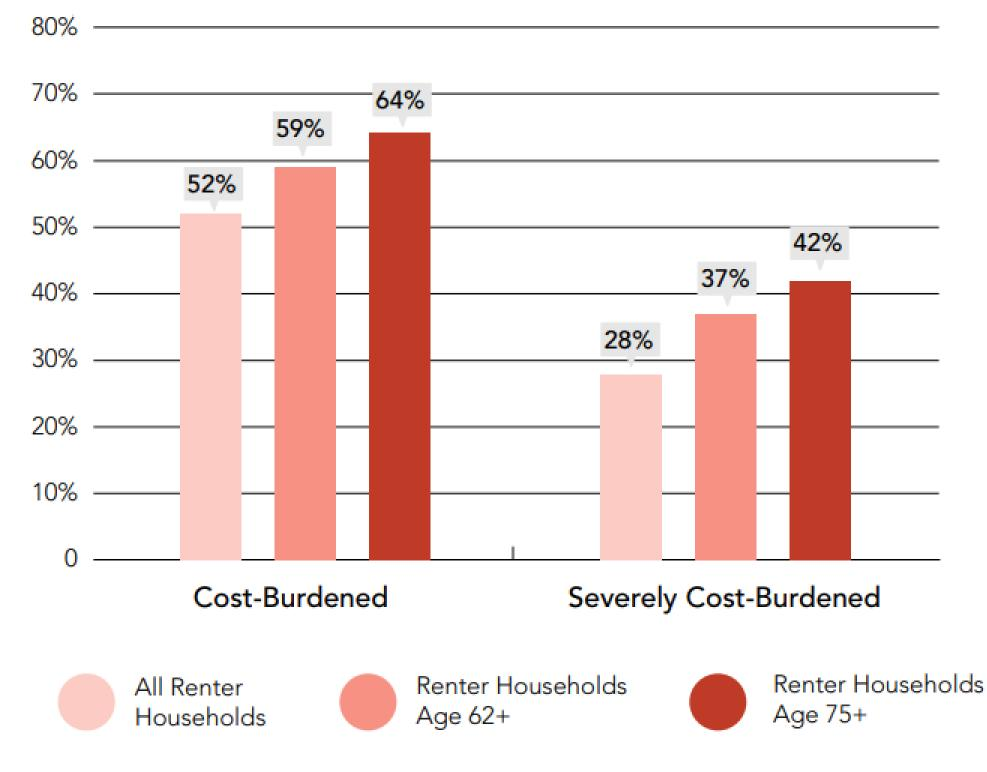


California Example: Renters Struggle with Housing Costs

FIGURE 1 California Renters Are More Likely to Struggle to Pay Housing Costs as They Age

Note:"Cost-burdened" households pay more than 30% of their income for housing; "severely costburdened" households pay more than 50% of their income for housing.

Source: Aster Policy Analytics analysis of US Census Bureau, 2022 American Community Survey data.





California's Older Low-Income Renters Continue to Be Squeezed by Housing Unaffordability and Face a Growing Threat of Aging into Homelessness: <u>Justice in Aging Issue Brief March 2024</u>

California Example: Racial Disparities Of unhoused older adults in a 2023 UCSF study:

- 31% reported a Black racial identity (vs. 6% older adults statewide)
- 3% reported Native American/Indigenous (vs. 0.3%) statewide)
- 18% reported Latina/o/x (vs. 28% statewide)



Source: Toward Dignity: Understanding Older Adult Homelessness, Benioff Homelessness and Housing Initiative UCSF 2024

66

The apartments they have for seniors, they want three times your security. Well, nobody has that laying around. . . And I lived in a motel for a while thinking I can find me an apartment and move in. Nope. . . . So I ended up here in a shelter, until I could find me a place that I can afford. . . My kidneys are failing, I have a stent in my arm, [I need dialysis] . . . I need a place where I can rest —Marilyn, 61



Source: Justice in Aging, <u>California's Older Low-Income Renters Continue to Be Squeezed by Housing</u> <u>Unaffordability and Face a Growing Threat of Aging into Homelessness</u>, March 2024

Policy Solutions to End Older Adult Homelessness

Target those at the greatest risk and eliminate barriers to rehousing

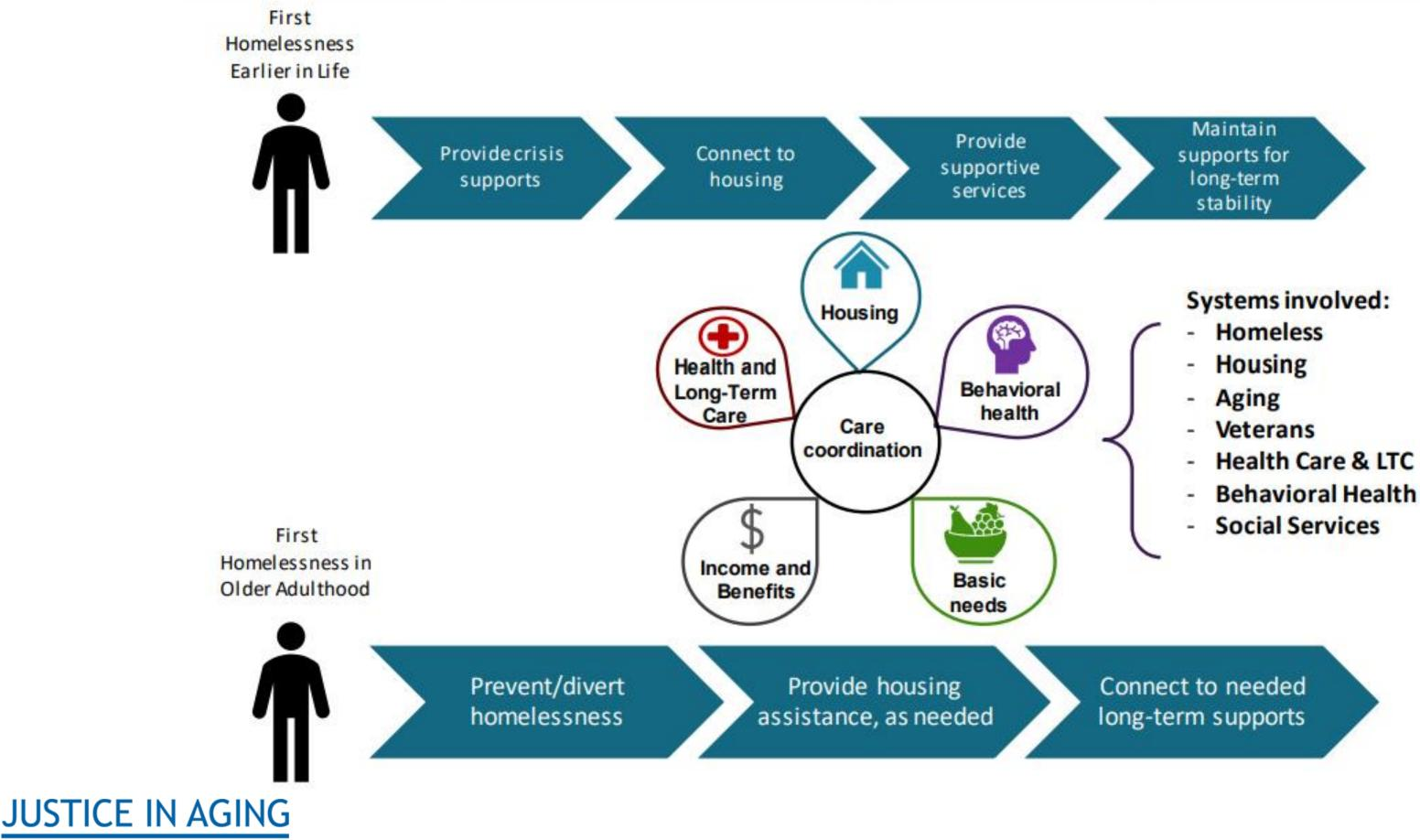
Increase supply of affordable, appropriate housing

Expand federal rental assistance Integrate housing, health care and tenancy supports



Make health care affordable and accessible Strengthen income supports like Social Security and SSI

Exhibit 3. Systems Framework for Addressing Homelessness Among Older Adults



FIGHTING SENIOR POVERTY THROUGH LAW

Addressing Homelessness Among Older Adults: Final Report, Office of the Assistant Secretary for Planning and Evaluation (ASPE) at the U.S. Department of Health & Human Services, Oct. 2023





Questions

Jennifer Goldberg jgoldberg@justiceinaging.org



Moderated Question and Answer



Office of Disease Prevention and Health Promotion



Thank You!



Office of Disease Prevention and Health Promotion

